

### INSTALLATION INSTRUCTIONS

Copy Part# 810038 Rev. C, 09/2009

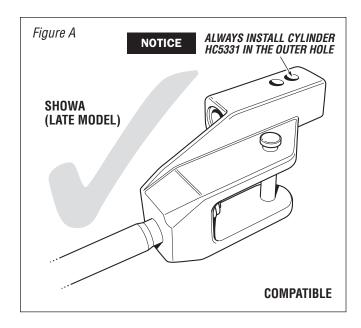
Page 1 of 2

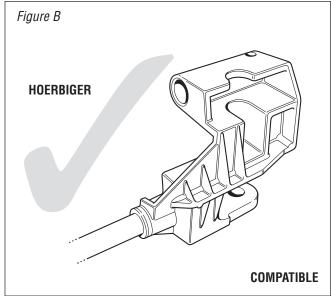
# SeaStar.

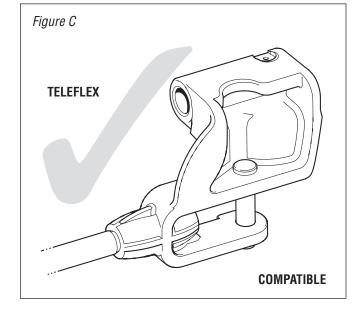
### CYLINDER HC5331-3

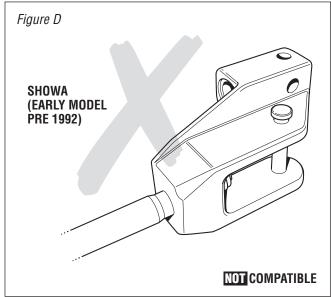
#### Installation:

The Teleflex HC5331-3 steering cylinder is <u>NOT</u> compatible with some early model power steering rams. Although the cylinder will still mount to these rams, loss of articulation and possible damage to the steering ram may result. Please identify your power steering cylinder by comparing your clevis bracket to the 4 drawings shown below. The HC5331-3 <u>IS</u> compatible with units identified by figures A to C below, it is <u>NOT</u> compatible with the clevis bracket in figure D shown below.









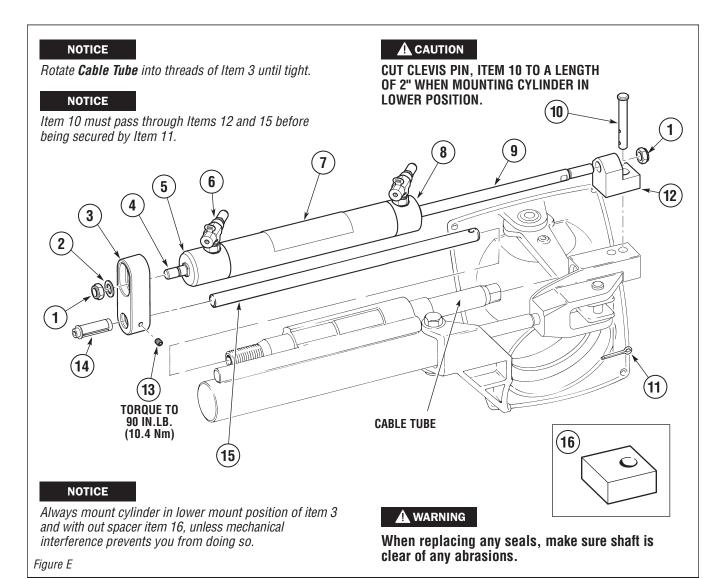


### **Teleflex**<sup>®</sup> INSTALLATION INSTRUCTIONS

Copy Part# 810038 Rev. C, 09/2009

Page 2 of 2

## CYLINDER MOUNTING AND PARTS LIST



ITEM	PART#	QTY	DESCRIPTION
*1	731720	2	Nut 7/16" NF
*2	731625	1	Washer 7/16"
*3	343051	1	Support Bracket
*4	343057	1	Mounting Stud
*5	343120	1	Stud Gland
6	HF6002	2	Hose/Bleed Fitting (2 per kit)
*7	343608	1	Barrel
8	343150	1	End Gland

ITEM	PART#	QTY	DESCRIPTION
9	343424	1	Piston Shaft
*10	562923	1	Clevis Pin
*11	020926	1	Cotter Pin
*12	343052	1	Clevis Block
*13	790625	1	Set Screw, 1/4"
14	HP6092	1	Tube Support
*15	321446	1	Support Rod
*16	963721	1	Clevis Block

<sup>\*</sup> Replacement parts cannot be ordered by individual part number. Contact Teleflex Marine for kits that included these items.